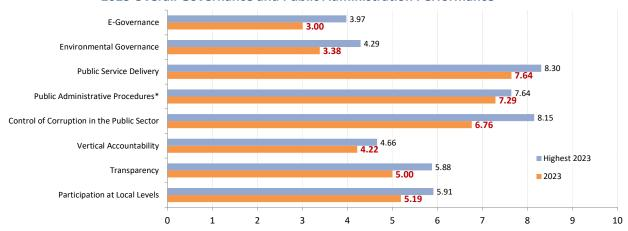


PAPI measures the standards of governance and public administration drawn from citizens' experiences when interacting with governmental authorities. As a tool to monitor performance PAPI contributes to accelerate continued progress in governance and public administration performance. In an environment reliant on "self-assessments" by government stakeholders to measure government performance, PAPI helps provide a bottom-up perspective, by studying people–centred experiences.

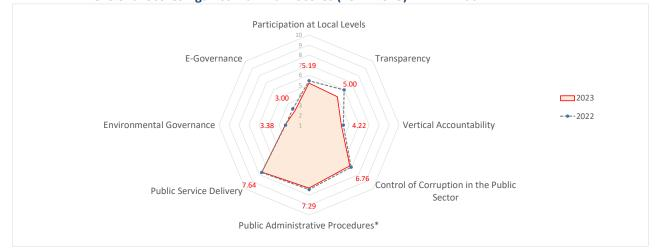
This provincial profile presents an initial overview of the main results and key findings at both the dimension and subdimension level. It also explains graphically the actual scores for the respective province and places it in comparative perspective with the best perfoming provinces and with itself over time. This will be useful for provinces hoping to identify good practices and to excel in performance.



## 2023 Overall Governance and Public Administration Performance

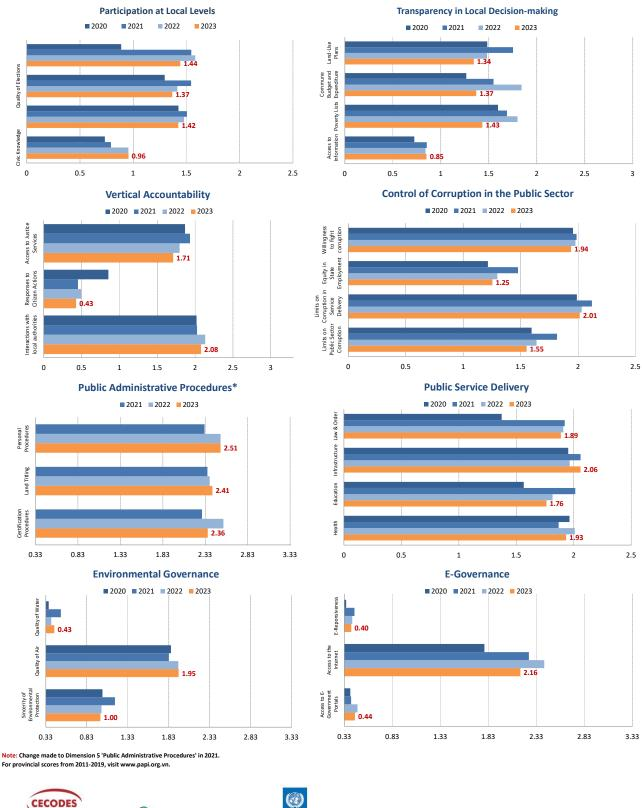
\* Dimensions with key changes to sub-dimensions and indicators in 2021.

Since 2009, PAPI has collected responses from 197,779 citizens across all 63 provinces making it the largest governance and public administration performance survey in the country. In 2023, PAPI was replicated with a total sample of 19,536 citizens directly interviewed.



## Dimensional Scores Against Maximum Scores (2022-2023): Binh Thuan

Note: Dimensional Scale is from 1 (min) to 10 (max) points



Sub-dimensional Scores (2020-2023): Binh Thuan

Since 2018, major funding for this policy research has been provided by Australian Aid, together with the Embassy of Ireland and UNDP Viet Nam.

nalytics

www.papi.org.vn

Centre for Community Support and Development Studies

One Pager - PAPI 2022